ChronosHub

Instructions for Institutional Admin Login





Begin with slide 3 if you <u>don't</u> have a MyKarger Account. Jump to slide 13 if you <u>do</u> already have a MyKarger Account.

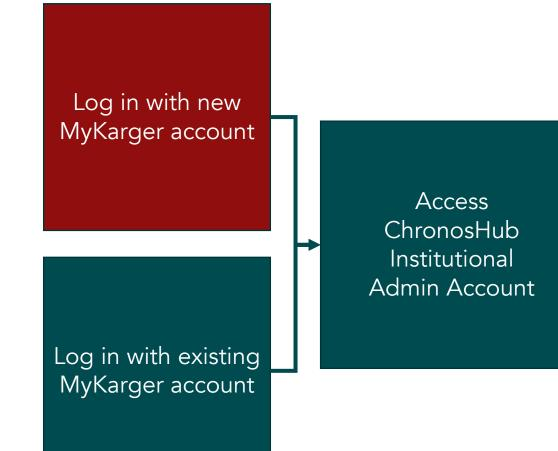
Guide for Login

Log in with new MyKarger account

> Access ChronosHub Institutional Admin Account

Log in with existing MyKarger account

Guide for Login with new MyKarger Account



Go to Karger Publishers (chronoshub.io) and click 'Register here'.

Welcome to Our Submission Platform

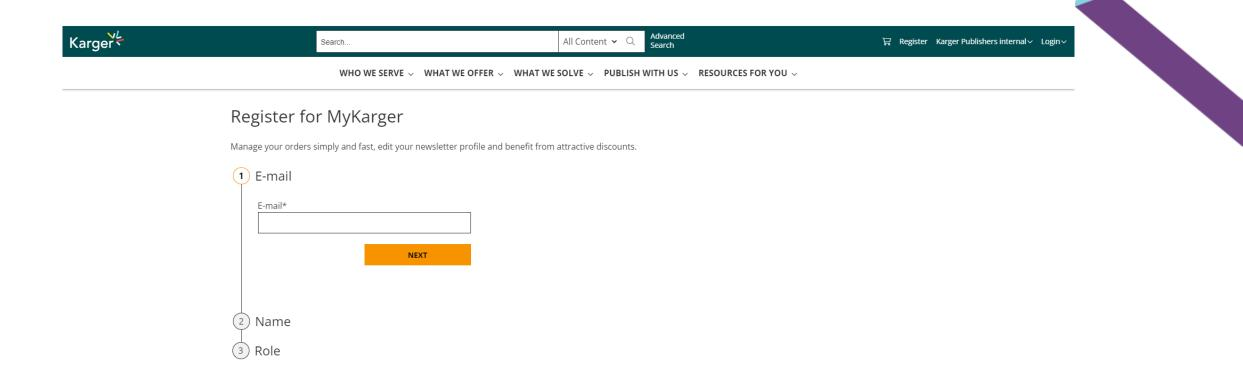
Log in to MyKarger

Karger

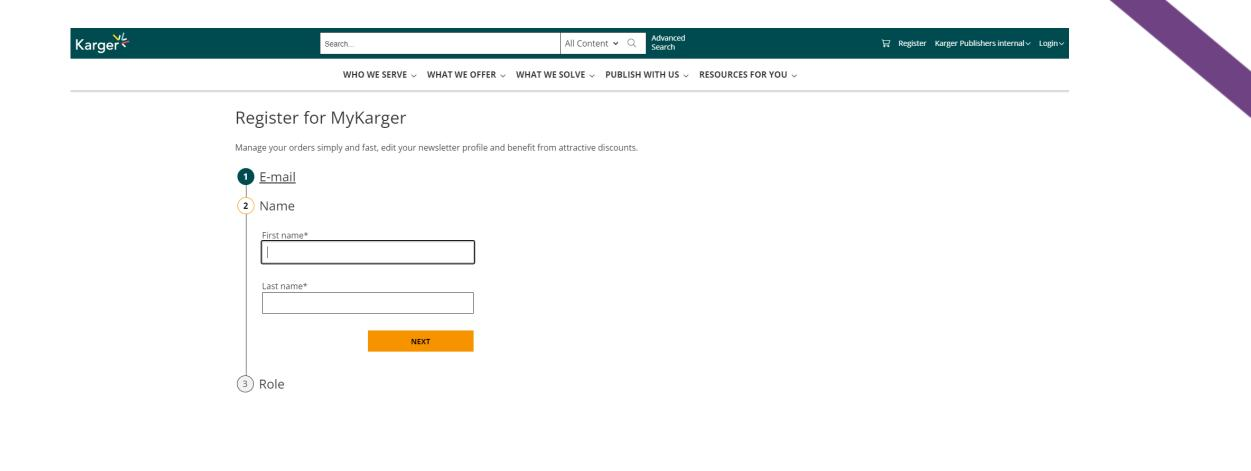
Don't have a MyKarger account? <u>Register here</u>. You will need to return here once you have set up your account.

>

Create a MyKarger account. Enter your email address and click on 'NEXT'



Important: The email address used for your MyKarger account must correspond to the email address these instructions were sent to. This is important as your specific email address has been registered for your institution in the background and will be recognized to allow access to your ChronosHub admin account.



Karger	Search	All Content 🗸 Q Advanced Search	몇 Register Karger Publishers internal∨ L
	WHO WE SERVE 🗸 🤍 WHAT WE O	FFER \lor WHAT WE SOLVE \lor PUBLISH WITH US \lor RESOURCES FOR YOU \lor	
	Register for MyKarger		
	Manage your orders simply and fast, edit your newsletter prof	file and benefit from attractive discounts.	
	1 <u>E-mail</u>		
	2 <u>Name</u>		
	3 Role		
	Licensed Physician* ○Yes ○No		
	Profession* 🗸		
	Speciality* 🗸		
	Work Setting* Select Mandatory fields 		
	I have read the Karger <u>Terms and Conditions</u> and agree.		
	CREATE ACCOUNT		

Follow Next Steps after successful registration



Thank You for Registering

Your MyKarger account has been created.

Next Steps

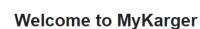
Check your e-mails, as we just sent you a verification e-mail.

Set your password by clicking the link in the e-mail.

The link will lead you back to karger.com where you can proceed.

Click on 'SET YOUR PASSWORD' in the email sent to your email address to validate

Karger					
🕱 Englisch 👻 🗲 Deutsch 👻 Nachricht übersetzen					
Karger Publishers no_reply@karger.com <u>über</u> 8xbp6juz2wfk.w-mbhpea2.eu47.bnc.salesforce.com an autor3.karger+18@gmail.com ▼					
Welcome to MyKarger – Validate Your E-Mail Address Posteingang ×					
In E-Mails suchen I					
	Image: State of the state				



Dear thomas18 test18,

Your new MyKarger account has been created. You can now set your password and validate your e-mail address by clicking on this button:



You receive this because you (or someone else) requested to setup a MyKarger account associated to this e-mail address.

If you received this by mistake, you can safely ignore it. In this case or if you do not follow the link above you will not be signed up to MyKarger.

Return to Karger Publishers (chronoshub.io) and click 'Log in to MyKarger' and enter your log in details.

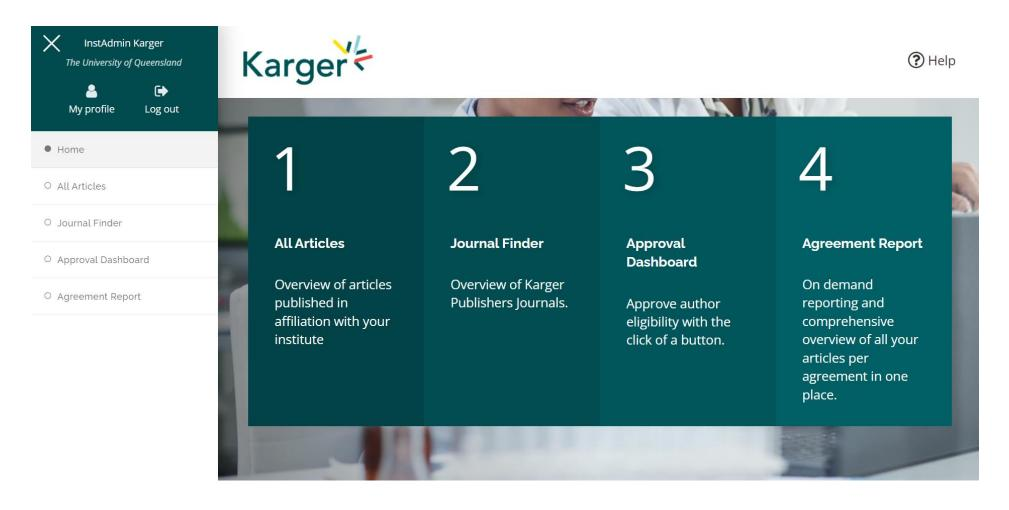
Welcome to Our Submission Platform

Log in to MyKarger

Karger

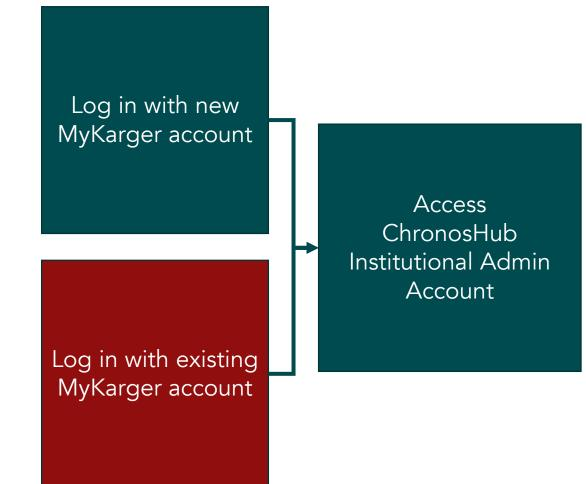
Don't have a MyKarger account? <u>Register here</u>. You will need to return here once you have set up your account.

You now have access to your ChronosHub institutional admin account



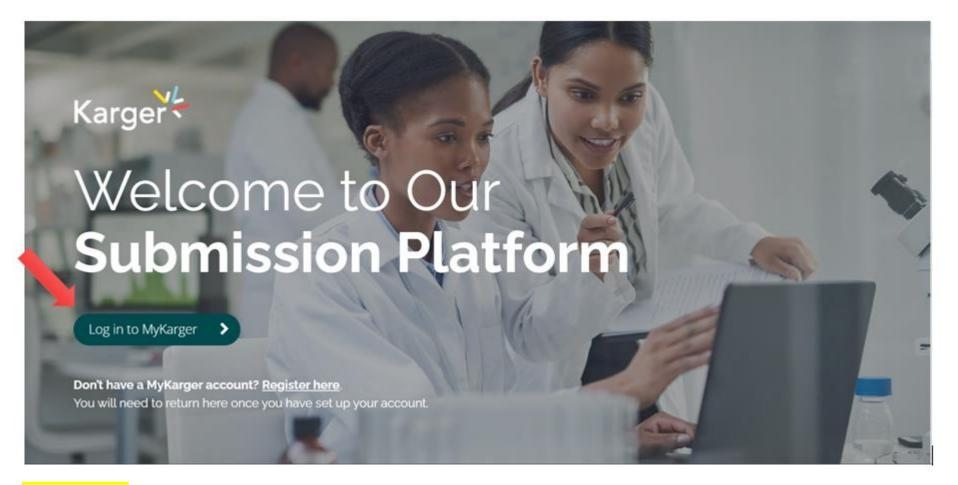


Guide for login with existing MyKarger Account



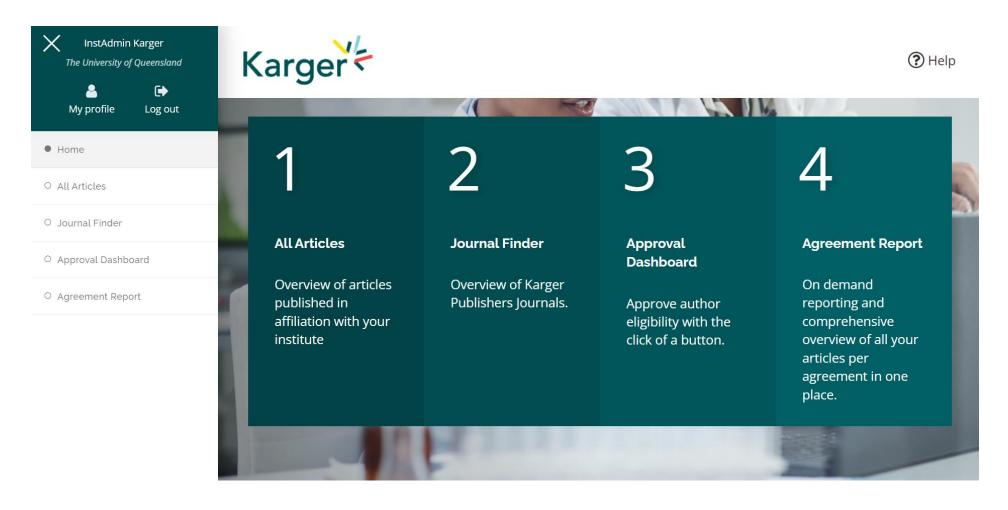


Go to Karger Publishers (chronoshub.io) and click 'Log in to MyKarger' and enter your log in details.



Important: The email address used for your MyKarger account must correspond to the email address these instructions were sent to.

You now have access to your ChronosHub institutional admin account





If you have any log in or access issues please contact us for assistance.



